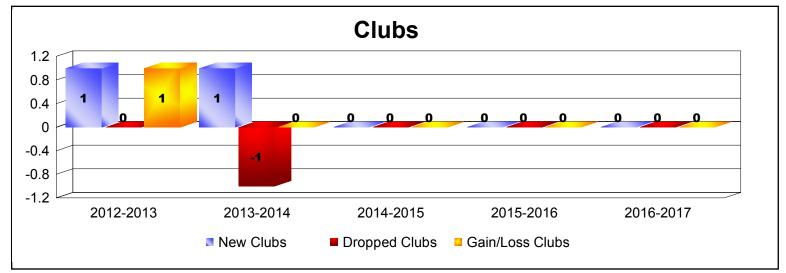
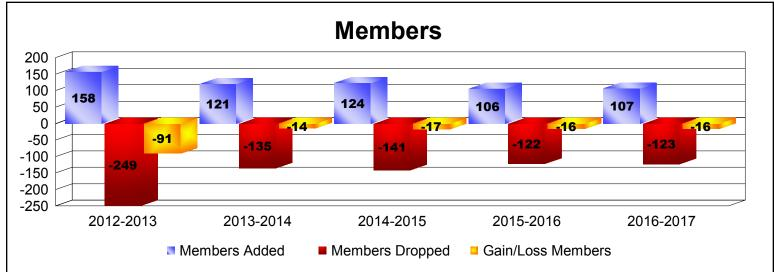
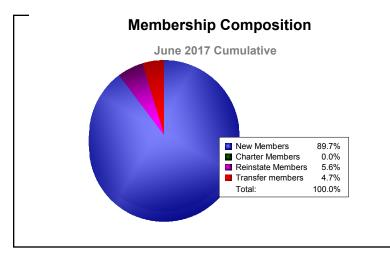
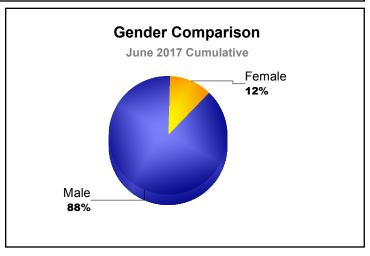
District 110CW As of June 2017 Cumulative

Year	New Clubs	Dropped Clubs	Gain/ Loss Clubs	New Members	Charter Members	Reinstate Members	Transfer Members	Total Member Added	Total Members Dropped	Gain/ Loss Members
2012-2013	1	0	1	125	20	12	1	158	-249	-91
2013-2014	1	-1	0	90	21	7	3	121	-135	-14
2014-2015	0	0	0	112	0	10	2	124	-141	-17
2015-2016	0	0	0	96	0	8	2	106	-122	-16
2016-2017	0	0	0	96	0	6	5	107	-123	-16
Average	0	0	0	104	8	9	3	123	-154	-31









MBR0065 Page 1 of 1 7/21/2017 12:49:41PM